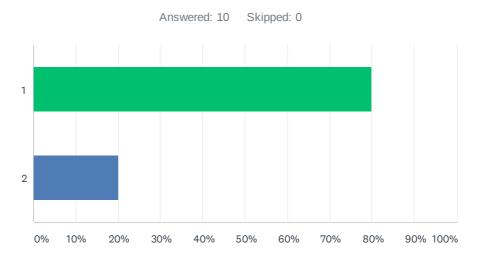
## Q1 Contact Information

Answered: 10 Skipped: 0

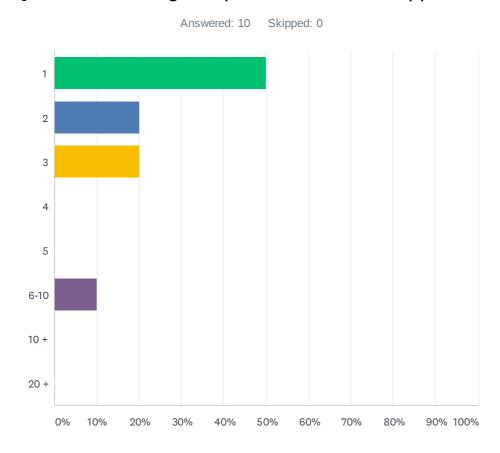
ANSWER CHOICES	RESPONSES	
Name	100.00%	10
Company	0.00%	0
Address	0.00%	0
Address 2	0.00%	0
City/Town	0.00%	0
State	100.00%	10
Postal Code	100.00%	10
Country	0.00%	0
Email Address	100.00%	10
Phone Number	100.00%	10

## Q2 Number of nights spent at the Tatura RV Rest Stop



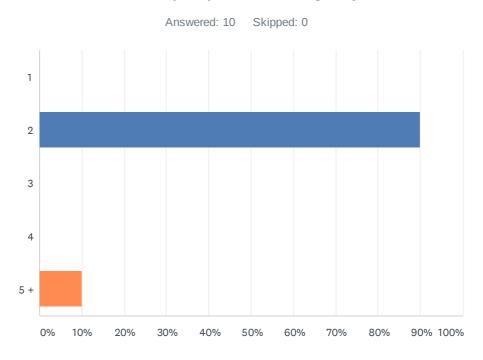
ANSWER CHOICES	RESPONSES	
1	80.00%	8
2	20.00%	2
TOTAL		10

## Q3 Number of nights spent in Greater Shepparton



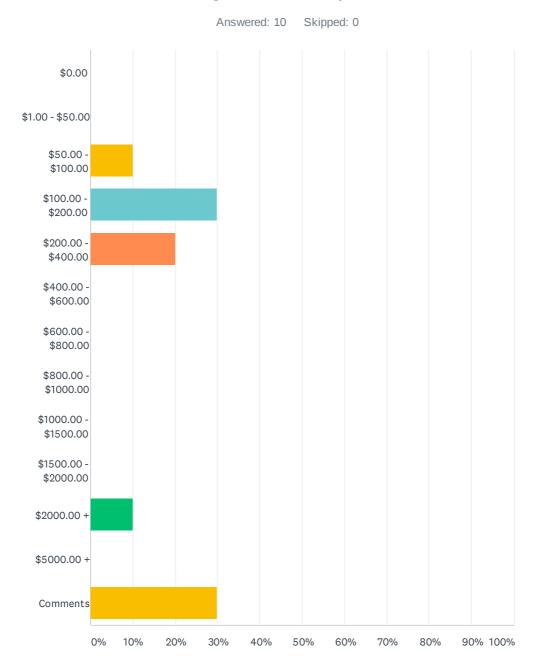
ANSWER CHOICES	RESPONSES
1	50.00% 5
2	20.00% 2
3	20.00% 2
4	0.00%
5	0.00%
6-10	10.00% 1
10 +	0.00%
20 +	0.00%
TOTAL	10

## Q4 Number of people travelling in your RV



ANSWER CHOICES	RESPONSES	
1	0.00%	0
2	90.00%	9
3	0.00%	0
4	0.00%	0
5 +	10.00%	1
TOTAL		10

# Q5 Total dollar spend in Greater Shepparton, including meals, drinks, accommodation, visiting attractions, petrol and entertainment

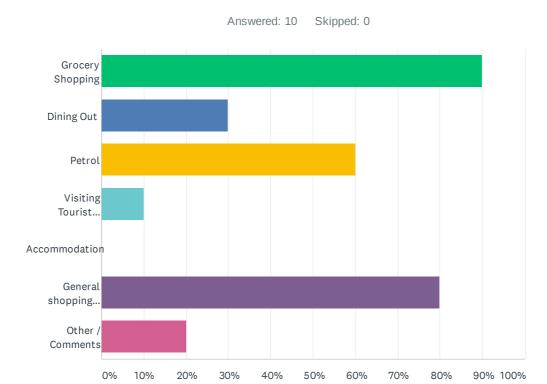


#### Attachment 12.1.1

#### Tatura RV Trial Survey

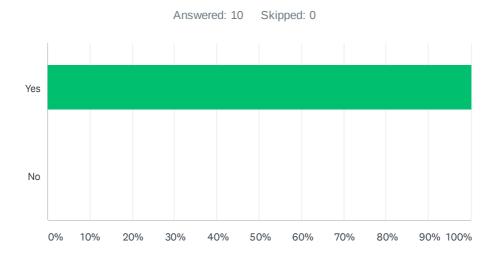
ANSWER CHOICES	RESPONSES	
\$0.00	0.00%	0
\$1.00 - \$50.00	0.00%	0
\$50.00 - \$100.00	10.00%	1
\$100.00 - \$200.00	30.00%	3
\$200.00 - \$400.00	20.00%	2
\$400.00 - \$600.00	0.00%	0
\$600.00 - \$800.00	0.00%	0
\$800.00 - \$1000.00	0.00%	0
\$1000.00 - \$1500.00	0.00%	0
\$1500.00 - \$2000.00	0.00%	0
\$2000.00 +	10.00%	1
\$5000.00 +	0.00%	0
Comments	30.00%	3
TOTAL		10

## Q6 What did you spend your money on whilst in Greater Shepparton



ANSWER CHOICES	RESPONSES	
Grocery Shopping	90.00%	9
Dining Out	30.00%	3
Petrol	60.00%	6
Visiting Tourist Attractions	10.00%	1
Accommodation	0.00%	0
General shopping including clothes, gifts, souvenirs	80.00%	8
Other / Comments	20.00%	2
Total Respondents: 10		

## Q7 Are you likely to use the Tatura RV Rest Stop Again?



ANSWER CHOICES	RESPONSES	
Yes	100.00%	10
No	0.00%	0
TOTAL		10

## Q8 Any other comments

Answered: 9 Skipped: 1